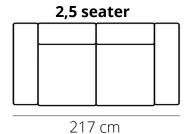
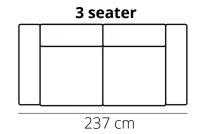
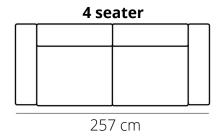
OPHELIA - OTELLO



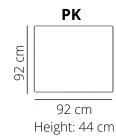
ELEMENTS







HEIGHT: 72 cm DEPTH: 98 cm SEAT DEPTH: 66 cm **SEAT HEIGHT:44 cm**



STITCHING



OPHELIA

cross-stitching



OTELLO

flat seam



Frame with B2 black or stainless steel **ARM HEIGHT: 55 cm**

PRODUCT INFO







FILLING

SUSPENSION













fibre wool





SEAT

foam HR 43